SYED AMMAL ARTS AND SCIENCE COLLEGE (Affiliated to Alagappa University)

- 1.4.2. Feedback process of the Institution may be classified as follows: Options:
 - B. Feedback collected and analyzed.

SL.NO	PARTICULAR	YEAR	PAGE NO
1	Students Feedback analysis	2019-2020	1-8
2	Teachers Feedback analysis	2019-2020	8-11
3	Alumni Feedback analysis Report	2019-2020	12-31



SYED AMMAL ARTS AND SCIENCE COLLEGE RAMANATHAPURAM

Students Feedback Analysis Report 2019-2020

The data were collected and analyzed by IQAC. In general, positive feedback was received as the students expressed satisfaction with respect to content and design of the curriculum, internal evaluation, and the teachers support in the learning environment. The relevant suggestions were listed out by IQAC. The analysis of the feedback was discussed with HOD's and Principal. Our institution is an affiliated to Alagappa University, Karaikudi, so it has to follow the syllabus designed by the university. The suggestions on curriculum were communicated to the Principal and agreed to convey to the university.

STUDENTS FEEDBACK QUESTIONNAIRE

- 1. How much of the syllabus was covered in the class?
 - a) 85 to 100% b) 70 to 84% c) 50 to 69% d) Below 50%
- 2. How did the lecture preparation?
 - a) Throroughly b) Satisfactorily c) Poorly d) Indifferently
- 3. Presentation/Communication skill and effectiveness of the teacher
 - a) Outstanding b) Very good c) Good d) Satisfactory
- 4. How well the teacher encourage the students to participate in Co- Curricular/Extra-Curricular activities?
 - a) Excellent b) Very good c) Good d) Satisfactory
- 5. Fairness of the internal evaluation process by the teachers
 - a) Always b) Usually fair c) Sometimes d) Rarely
- 6. The institute takes active interest in promoting industrial visit, field visits and internship opportunities for students
 - a) Regularly b) Often c) Sometimes d) Rarely
- 7. The institution provides multiple opportunities to learn and grow.

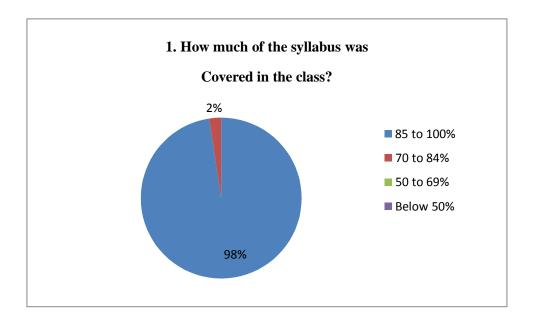
- a) Strongly agree b) Agree c) Neutral d) Disagree
- 8. Availability of teacher to solve academic and non-academic problems
 - a) Regularly b)Often c)Sometimes d)Rarely
- 9. Usage of teaching aids, gadgets, PPTs Web-Sources ,references and eBooks
 - a) Excellent b) Very good c) Good d) Satisfactory
- 10. Teachers are able to identify your weaknesses and help you to overcome them.
 - a) Every time b) Usually c) Sometimes d) Rarely

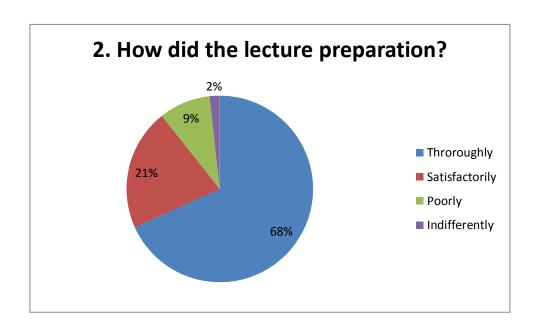
NO. OF SAMPLES THAT WERE TAKEN FOR ANALYSIS: 750

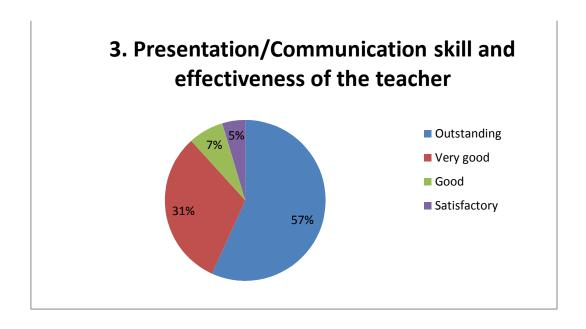
STUDENT'S RESPONSE TO THE QUESTIONS:

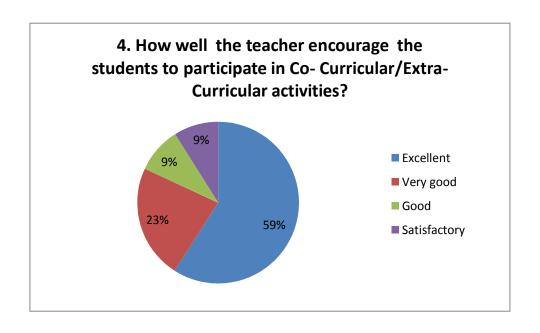
Qn. No.	Option A	Option B	Option C	Option D
1	732	18	-	-
2	512	158	67	13
3	426	236	53	35
4	443	171	69	67
5	623	127	-	-
6	488	143	68	51
7	456	119	107	68
8	706	44	-	-
9	478	192	58	22
10	652	81	17	-

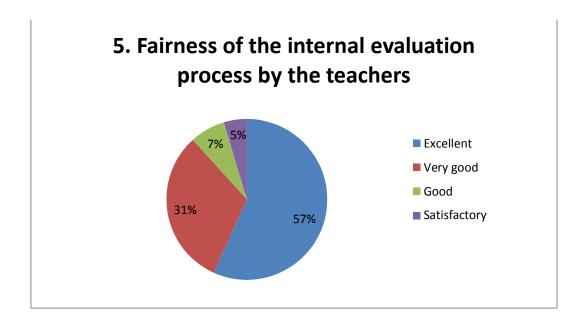
FEEDBACK ANALYSIS INFOGRAPH

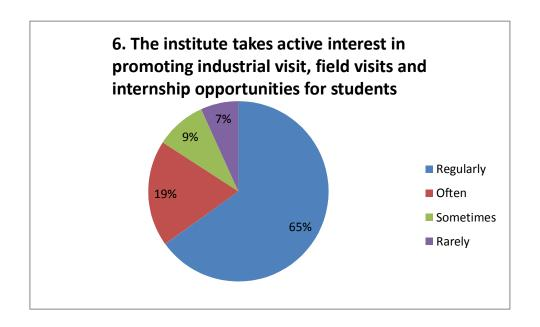


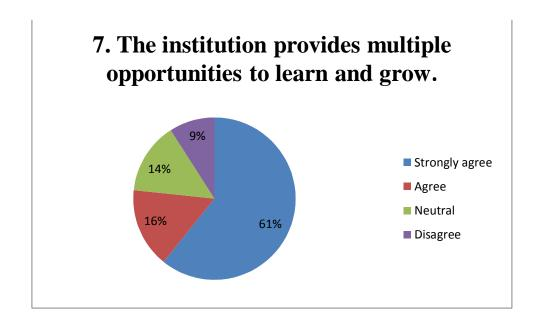


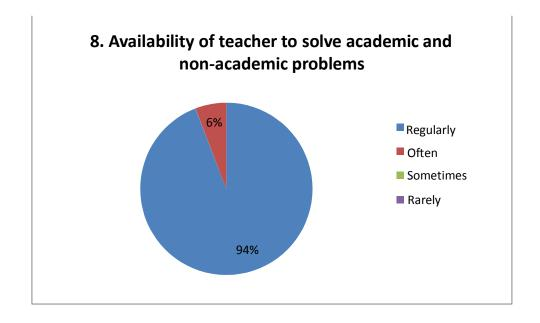


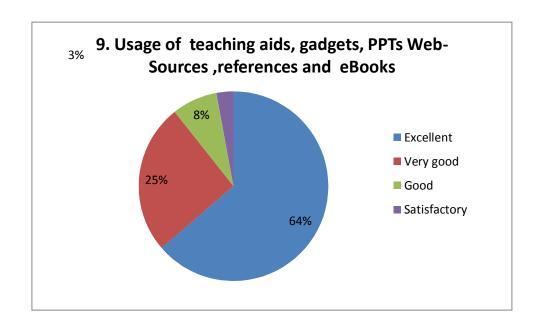















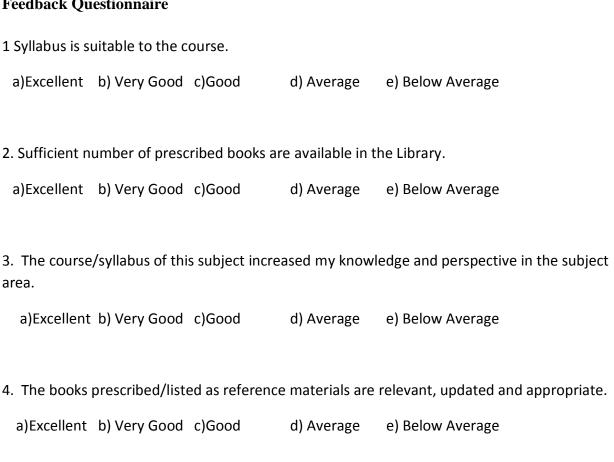
OBSERVATION:-

- > Students wanted more educational trips and industrial visits
- Need for improvement in lecture preparation, communication and presentation skills
- ➤ It is observed from the survey that 64% students only supported the excellent usage of web resources, e-books, PPTs and gadgets

TEACHER'S FEEDBACK

The IQAC collected information from teachers relating to the curriculum, teaching, learning and evaluation as a part of enhancing and ensuring quality.

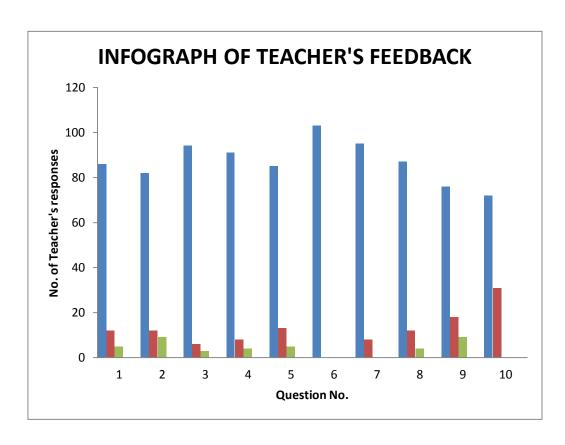
Feedback Questionnaire



	ural facilities, sole in the depar		's rooms, class	rooms, Lab facilities and toilets
a)Excellent	b) Very Good	c)Good	d) Average	e) Below Average
6. Tests and syllabus.	examinations a	re conducted v	vell in time witl	n proper coverage of all units in the
a)Excellen	t b) Very Good	c)Good	d) Average	e) Below Average
	freedom to ado ons, group discu	-	-	of teaching such as seminar tions.
a)Excellent	b) Very Good	c)Good	d) Average	e) Below Average
8. I have the students.	freedom to ado	pt/adapt new	techniques/stra	ategies of testing and assessment of
a)Excellent	b) Very Good	c)Good	d) Average	e) Below Average
9. The enviror	nment in the de	partment is co	nducive to tead	ching and research.
a)Excellent	b) Very Good	c)Good	d) Average	e) Below Average
10. The admi	nistration is tea	cher friendly		
a)Excellent	b) Very Good	c)Good	d) Average	e) Below Average

TEACHER's FEEDBACK Responses of all Departments – Total-103

Curriculam, Teaching, learning	Excellent	Very	Good	Average	Below
and evaluation		Good			Average
1. Syllabus is suitable to the course.	86	12	5	-	-
2. Sufficient number of prescribed	82	12	9	-	-
books are available in the Library.					
3. The course/syllabus of this subject	94	6	3	-	-
increased my knowledge and					
perspective in the subject area.					
4. The books prescribed/listed as	91	8	4	-	-
reference materials are relevant,					
updated and appropriate.					
5. Infrastructural facilities, such as	85	13	5	-	-
teacher's rooms, class rooms,					
reading rooms and toilets are					
available in the department.					
6. Tests and examinations are	103	-	-	-	-
conducted well in time with proper					
coverage of all units in the syllabus.					
7. I have the freedom to adopt new techniques/strategies teaching such	95	8	-	-	-
as seminar presentations, group					
discussions learners' participations.					
8.I have the freedom to adopt new	87	12	4	-	_
techniques/strategies of testing and					
assessment of students.					
9.The environment in the	76	18	9	-	
department is conducive to teaching and research.					
10 The administrative of	72	21			
10.The administration is teacher Friendly	72	31	-	-	-



OBSERVATIONS:

- > It is observed that all questions received more than 75% feedback in option A as Excellent
- > From the observation, still there may upgradation in the infrastructure and improvement in the research activities